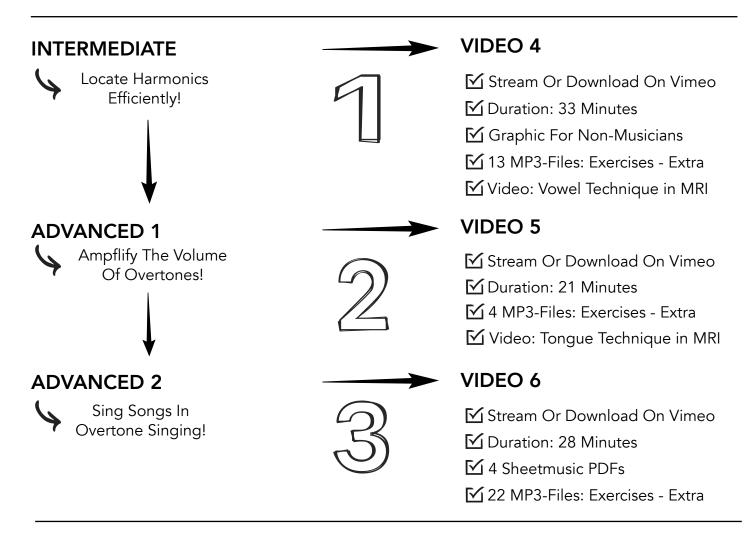
# Intermediate & Advanced Package: Content Overview

The INTERMEDIATE & ADVANCED PACKAGE is the perfect choice if:

- you've achieved mastery of the vowel overtone singing technique from the beginner's package.
- your overtone singing abilities are already proficient, but you want to **refine and further develop** your technique.
- you are curious about the detailed physiological workings of overtone singing.
- you're interested in learning how to sing actual melodies using overtone singing. :-)

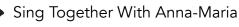


### As **EXTRA BONUS** You Also Receive:

## **OVERTONE SINGING BACKING TRACKS**



Have Even Greater Fun Practicing Overtones With Backing Tracks!



Sing Alone With Playback



### **AUDIO FILES**

MP3 Files For Download

✓ 9 Tracks In Total

✓ Suitable For Male & Female Voices

Sing With Anna-Maria & Organ!

Sing With Organ!

Sing With Organ & Electronics!

The following page contains a thorough description of the lessons.

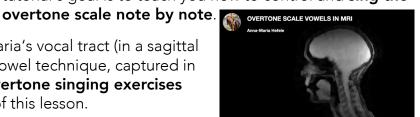


## Intermediate & Advanced Package: Content Overview



If you can already create overtones with vowels and hear them in others' voices as well as your own, the INTERME-DIATE OVERTONE SINGING CLASS is perfect for you. In this class, our aim is to become more acquainted with the overtone scale so that we can locate harmonics efficiently. Finding the right pitch to practice your overtone singing on is also an important part of the lesson. The tutorial's goal is to teach you how to control and sing the

This **ADDITIONAL VIDEO** shows Anna-Maria's vocal tract (in a sagittal plane) while singing an overtone scale in vowel technique, captured in an **MRI scanner**. Also 13 .mp3 files with **overtone singing exercises** and a **graphic** for non-musicians are part of this lesson.





The main focus of the lesson WHISTLING OVERTONES is to amplify the volume of overtones. In prior classes, we focused on the vowel-overtone-technique, which places limits on the loudness of harmonics produced. In this lesson, we will begin learning the tongue-technique, also known as the two-cavity-technique. It allows us to sing clear and loud overtones resembling a flute sound, distinctively shining as a separate note above the fundamental.

This **ADDITIONAL VIDEO** shows Anna-Maria's vocal tract (in a sagittal plane) while singing an overtone scale in the tongue-technique, captured in an **MRI scanner**. Also four additional .mp3 files with **overtone singing exercises** are part of this lesson.



Get ready to learn how to MAKE MUSIC WITH OVERTO-NE SINGING in this lesson! You'll learn about the harmonics' numbers and their musical correlations to always know which notes you're actually singing. We'll also practice singing and repeating musical patterns in overtones over a stable fundamental and begin singing songs like "Frère Jaques" or "Ode To Joy" " in harmonics. Also four sheetmusic PDFs and 22 .mp3 files with overtone singing exercises are part of this lesson.

Moreover, you'll get a complete **Package of Audio Files and Backing Tracks**, including Anna-Maria's voice and a small organ, to help you **improve your overtone singing**. The Backing Tracks are available in 3 different pitches: high for female voices, low/high for female/male voices, and low for male voices. **You can sing overtones with Anna-Maria** on certain tracks, and there are also versions without her voice. Furthermore, there are even lengthier and serene backing tracks included, incorporating organ and electronics, so you can **fully explore the sound** and make **substantial advancements** in your vocal practice. Your booking confirmation contains all (Download-) Links & Passwords.

